

FIFA 11+ Modified Dynamic Warmup E-Back


Moving Soccer Athletes to Excel in Movement and Soccer Performance

Created by:
Dr. Dane Happeny, PT, DPT, OCS
Doctor of Physical Therapy

Board Certivied Orthopedic Specialist

Move. Heal. Excel.

Soccer. Heal. Excel.



Follow Us





Gondents

PAGE TOPIC

3 Objectives

4 FIFA-11+ Key Points

5 Key Movement Tips

Modified FIFA 11+

Dynamic Warmup

Strength Warmup

Plyometric Warmup

Full Warmup Combined

Summary

References / Info

@HEALINGMOTIONPT

Objectives

To provide youth soccer teams and clubs a dynamic warmup that achieves the following:

- 1. Uniform, quick, simple, effective in <10 min
- 2. Reduces injury risk
- 3. Improves performance



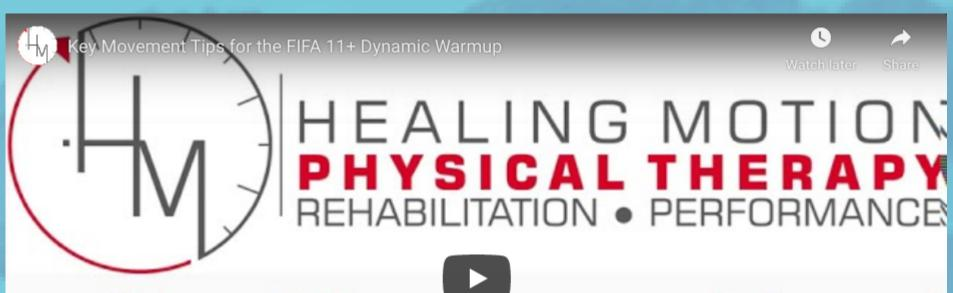
FIFA 114 Key Points

- On average, 2-19 injuries occur per 1000 training hours in youth soccer(1).
- FIFA 11+ has been shown to reduce risk of injury by 30% in youth soccer players(2). (Systematic Review of 6 RCT Studies)
 - No FIFA 11+: 40% of players were injured
 - FIFA 11+: Only 24% of players were injured
 - Average of 1-2x/week over 7 months
- Perform warmup every training
- Perform strength program 1-2x/week
- Must have performed 10-12 weeks to begin having benefits
- Supervised by trained coach, trainer,
 Physical Therapist, or other health care professional



Key Movemt Tips

Watch Video Here



Key Movement Tips

FIFA 11+ Dynamic Warmup Soccer 6 Strength Program :

- 1. Proper Leg alignment
 - a. Hip, knee, ankle stacked
 - b. DON'T let knee fall in
 - c. DON'T let hip kickout
- 2. Limit trunk lean; keep it upright
- 3. Explosive takeoffs, smooth, soft landings



Modified FIFA 11+ Dynamic Warmup Watch Video Here




Modified FIFA 11+ Dynamic Warmup

7 cones, 5 yards apart (30 yards)

- 1. Skip 3 cones
- 2.Jog 3 cones
- 3. High knees 3 cones
- 4. Butt Kicks 3 cones
- 5. Ham Kicks 2 cones
- 6. Lunge 2 cones
- 7. Side Lunge 2 cones
- 8. Hip In 3 cones
- 9. Hip Out 3 Cones
- 10. Partner Circles 3 cones
- 11. Shoulder Contacts 3 cones
- 12. Quick Forward/Backwards 6 cones



Strength Watch Video Here




Soccer Strength Warmup

1x10 reps each

- 1. Deadbug with band x10 a. DON'T let back arch
- 2. Standing March with band x10
 - a. Tall squeezing stance glute
 - b. DON'T tilt pelvis or lean trunk
- 3. Mini Squat Clams with band x10
 - a. Knees out, neutral feet
- 4. Deep Squats with band x10
 - a. Knees in line with 3rd toe



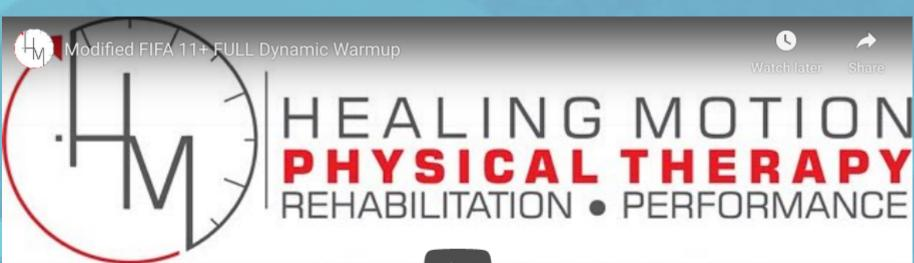
Plyometric Warmup Watch Video Here



- 1. DL Pogo Jumps x10
- 2. Scissor Lunge Jumps x10 (5 each side)
- 3. SL Pogo Hops x5 each side (10 total)
- 4. Speed Skaters x10 (5 each side)
- 5. Compass Leaps Facing x 1 round each side
- 6. Compass Leaps Turning x1 round each side



Full Warmup Combined Watch Video Here



Modified FIFA 11+
Full Dynamic Warmup

Dynamic - Strength - Plyometric

- 1. Modified FIFA 11+
 Dyanmic Warmup
- 2. Strength Warmup
- 3. Plyometric Warmup



Summary/

- The Modified FIFA 11+
 Dynamic Warmup takes
 <10' prior to training
 and games and can
 decrease risk for injury
- This can be further
 decreased by
 performing the
 Strength Programming
 1-2x/week
 - See our <u>"Soccer 6</u>
 <u>Strength Program"</u>
 <u>E-Book</u> for more details





References

- 1. Watson A, Mjaanes JM, and Council on Sports Medicine and Fitness. Soccer injuries in children and adolescents. Pediatrics. 2019. 144(5): 1-17. e20192759; DOI: https://doi.org/10.1542/peds.2019-2759.
- 2. Sadigursky D, Braid JA, De Lira DNL, Machado BAB, Carneiro RJF, Colavolpe PO. The FIFA 11+ injury prevention program for soccer players: a systematic review. BMC Sports Sci Med Rehabil. 2017. 9(18): 1-8. https://doi.org/10.1186/s13102-017-0083-z.


Thank You!

We are excited for you to grow in your strength and body control to help improve your athletic performance on and off the pitch and to decrease your risk for injury!

- Healing Motion PT Team

Page 11

Move. Heal. Excel. Soccer. Heal. Excel.



Follow Us





